## FURUNO

GPS/WAAS COLOR CHART PLOTTER with FISH FINDER

# Model GP-1871F/GP-1971F

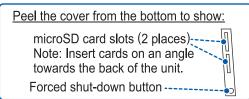
Operator's Guide

The purpose of this guide is to provide the basic operation for this equipment. For more detailed information, see the Operator's Manual.

All brand and product names are trademarks, registered trademarks or service marks of their respective holders.

## **Operational Overview**

## Power/Brilliance key and microSD card slots



#### Power/Brilliance key -----

- · Long press: Turn power on/off.
- · Short press: Show the Brilliance settings pop up window. Adjust the brilliance.

# Touch Screen **Brilliance** Day Day/Night O Night Brilliance settings pop up window

- 1 Lock the touch screen.
- 2 Adjust the screen brilliance.
- 3 Change the color scheme.

#### How to select the displayed page

#### Method 1: From the Home screen



Home screen

#### Method 2: From the Quick Page list

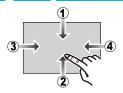






\*: Pages "pinned" with the pin tool ( ) from the Home screen.

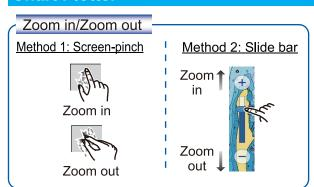
#### **Edge-swipe functions**



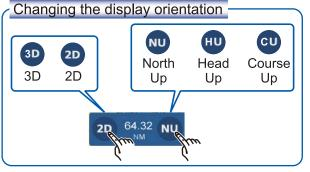
- 1 Top edge of the screen, downwards: Shows the Quick Page list.
- 2 Bottom edge of the screen, upwards: Shows the layered menu.
- 3 Left edge of the screen, rightwards: Shows the data boxes.

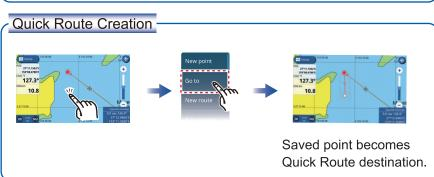
- 4 Right edge of the screen, leftwards: Shows the slide-out menu.

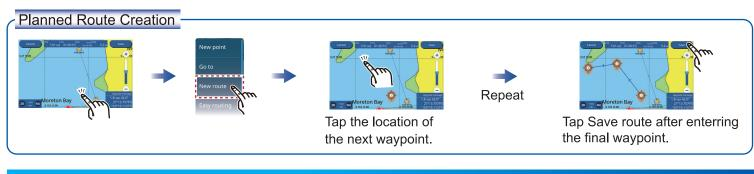
#### **Chart Plotter**











#### Radar





